THE IMPOSSIBLY EARLY GALAXY PROBLEM

CHARLES. L. STEINHARDT ^{1,2}, PETER CAPAK^{1,2}, DAN MASTERS^{1,2}, JOSH S. SPEAGLE^{3,2} Draft version June 5, 2015

ift version June 5, 20

ABSTRACT

The current hierarchical merging paradigm and Λ CDM predict that the $z \sim 4-8$ universe should be a time in which the most massive galaxies are transitioning from their initial halo assembly to the later baryonic evolution seen in star-forming galaxies and quasars. However, no evidence of this transition has been found in many high redshift galaxy surveys including CFHTLS, CANDELS and SPLASH, the first studies to probe the high-mass end at these redshifts. Indeed, if halo mass to stellar mass ratios estimated at lower-redshift continue to $z \sim 6-8$, CANDELS and SPLASH report several orders of magnitude more $M \sim 10^{12-13} M_{\odot}$ halos than are possible to have formed by those redshifts, implying these massive galaxies formed impossibly early. We consider various systematics in the stellar synthesis models used to estimate physical parameters and possible galaxy formation scenarios in an effort to reconcile observation with theory. Although known uncertainties can greatly reduce the disparity between recent observations, there remains considerable tension with current theory. *Subject headings:* galaxies: evolution

Clearly, LCDMHC cosmology has failed to match observations. CHG

1. INTRODUCTION

Current theory predicts that galaxies begin their existence as tiny density fluctuations, with overdense regions collapsing into virialized protogalaxies and eventually assemble gas and dust into stars and black holes. Although the details of these later stages of assembly continue to present a difficult theoretical problem, there is broad consensus on the mass and redshift distribution of halos produced through an initial collapse and hierarchical merging (Sheth et al. 2001; Springel et al. 2005; Vogelsberger et al. 2014a). For any specific model, including the consensus hierarchical merging model with w = -1 dark energy and without exotic dark matter, the halo mass function is straightforward to calculate. The predicted halo mass function is also potentially a sensitive probe of the effects of dark matter and dark energy, with warm dark matter models inhibiting halo formation (Lovell et al. 2014) and w > -1 dark energy models allowing earlier massive halo formation (O'Hara et al. 2006; Gladders et al. 2007). The consensus in these models is a rapid evolution in the density of massive haloes at z > 4 that should be observationally evident in galaxy luminosity and mass functions.

Until recently, observations of the highest-redshift galaxies were limited to a small number of massive individual galaxies and quasars at z > 6 (e.g., Fontana et al. (2006); Mortlock et al. (2011)). The recent advent of high-redshift surveys including the Cosmic Assembly Near-infrared Deep Extragalactic Survey (CANDELS; Grogin et al. (2011)) and the Spitzer Large Area Survey with Hyper-Suprime-Cam (SPLASH; Capak et al. in prep.) now allows us to probe the galaxy luminosity

² Infrared Processing and Analysis Center, California Institute of Technology, MC 100-22, 770 South Wilson Ave., Pasadena, CA 91125, USA

CA 91125, USA ³ Harvard University Department of Astronomy, 60 Garden St., MS 46, Cambridge, MA 02138, USA and mass functions, and by implication the corresponding halo mass function, across a range of masses from z = 4 - 8. In particular, SPLASH has the broad sky coverage required to measure the number density of relatively rare, massive galaxies, while CANDELS is a deeper survey over a smaller area, more suited to finding lowermass galaxies.

A range of work has estimated halo masses for z > 4 galaxies and pointed out the tension between the expected evolution of the halo mass function and galaxy luminosity and mass function (e.g., Lee et al. (2012), Hildebrandt et al. (2009), Finkelstein et al. (2015), Caputi et al. (2015)). Here we assemble this previous work and update it with more recent measurements of the galaxy luminosity function, our knowledge of the z > 4 galaxy population, and stellar synthesis models. We begin by showing that the rapid evolution of the highmass end of the halo mass function at $z \sim 4-8$ allows the rare, most luminous and/or massive galaxies in large surveys to provide stringent constraints on galaxy evolution in the hierarchical merging paradigm. The most straightforward prediction comes from the mass and number density of the most massive halos that have formed as a function of redshift. Furthermore, the consensus ΛCDM model combined with our understanding of galaxy evolution also predicts a sharp drop in the number density of high-luminosity galaxies at fixed L and a rapid decline in the luminosity of massive galaxies at fixed number density towards high redshift. The details of this rapid evolution, if observed, will be sensitive to the baryonic physics of early star formation and ACDM models.

In § 2, we show that the most luminous high-redshift galaxies apparently lie in halos too massive to have been able to have formed via hierarchical merging by those redshifts. In § 3 we show the physical properties of highmass galaxies lie on several scaling relations derived at lower redshift, so that it is natural to believe they have been inferred correctly. However, because this result relies heavily upon assumptions about the halo mass to

HGD cosmology predicts the fragmentation of protogalaxies at 10^12 seconds, mass 10^44 kg, as observed. This requires collisional fluid mechanics. Viscous stress transmitted by photons colliding with free electrons of the plasma gives nu ~ 3x10^26 m^2 s^-1. CHG 1996

¹ California Institute of Technology, MC 105-24, 1200 East California Blvd., Pasadena, CA 91125, USA

light ratio, we are motivated to develop alternative tests of hierarchical merging based directly on luminosity functions, that allow us to control for systematic errors. Using these tests, in § 4, we show that high-luminosity galaxies do not exhibit the rapid evolution in number density at fixed L expected from hierarchical merging. We also discuss the expected conversion between luminosity and halo mass, showing that an implausibly sharp evolution in M_{Halo}/L would be required for consistency with theoretical predictions. Several ways of altering galaxy formation models in order to produce these "impossibly early galaxies" are considered in § 5. We consider the implications of these disagreements in § 6.

2. THE EARLIEST GALAXIES AND THEIR HALOS

In the consensus Λ CDM model, the high-mass end of the predicted halo mass function changes rapidly between $z \sim 8-4$, with halos containing the most massive galaxies typically virializing towards z = 4 (e.g., Sheth et al. (2001)). The timespan of 0.9 Gyr over this redshift range means that we likely observe these galaxies within at most a few dynamical times of their initial assembly. Since galaxies are expected to form after their halos assemble, the number density of massive systems and its redshift evolution can provide a good probe of the initial formation of the their dark matter halos. The broad redshift range over a relatively small amount of time allows for more precise cosmic epoch measurements than are easily obtainable at lower redshift.

However, at these high redshifts there are a limited number of tools available for estimating halo masses. The most robust are galaxy clustering based methods that infer the halo masses from the spatial distribution of galaxies (e.g., Hildebrandt et al. (2009); Lee et al. (2012)). Clustering methods have the advantage of not requiring assumptions about the physical properties of the galaxies, but must assume a model for the dark matter from simulations.

Other methods rely on a relationship between luminosity or stellar masses estimated from template fitting (cf. Ilbert et al. (2013)) to infer halo masses. "Abundance matching" (e.g., Finkelstein et al. (2015)) ties a key feature of a luminosity or mass function, such as the knee of the luminosity function, to a feature halo mass function, then matches the galaxy density and the dark matter halo density to derive halo masses. The main shortcoming of this method is that it will reproduce the halo mass function by definition and is sensitive to the point at which the two functions are tied together. Finally, one can assume a luminosity or stellar mass to dark matter mass ratio measured at lower redshifts where better estimators of dark matter are available (Leauthaud et al. 2012).

In the past, only a handful of z > 4, galaxies were known, far too few to estimate the corresponding halo mass function using any of these methods. However, recent infrared observations by the CANDELS collaboration (Duncan et al. 2014; Grazian et al. 2015) and the Spitzer Large Area Survey with Hyper-Suprime-Cam (SPLASH; Steinhardt et al. (2014)) provide a much larger sample of high-redshift galaxies with stellar mass estimates and can now be used to estimate the halo mass function at $z \sim 6-8$.

A subset of these halo mass function measurements are

FIG. 1.— Theoretical halo number density as a function of halo mass and redshift (Sheth et al. 2001; Murrayge et al. 2013) for the most massive halos at 4 < z < 8 (shown as solid lines, with redder colors at higher redshift) compared with observational number densities of estimated halo masses corresponding to observed star-forming galaxies at similar redshifts. Halo masses are estimated using clustering (triangle), stellar masses converted to halo masses using low-redshift scaling ratios (square), and UV luminosities converted to halo masses using ratios determined by lower-redshift abundance matching (circle). These methods all give self-consistent number densities that disagree with theoretical expectations.

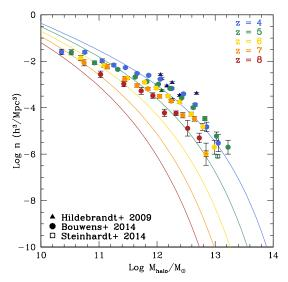
compiled in Figure 1, showing the large and diverging disagreement between the theoretical and observational evolution of the halo mass function at high redshift. Specifically, we find that observational halo mass function estimates correspond to a higher number density of massive halos than should have been able to form through the rapid collapse and evolution of rare, highly-overdense regions (Fig. 1). The analysis of Finkelstein et al. (2015) finds a similar divergence, but their abundance matching technique forces the divergence in densities into the stellar to halo mass ratio rather than in the number density of haloes. However, such a rapid evolution in the stellar to halo mass ratio should be evident from the measured properties of the galaxy population, but as we will show this is not observed.

3. HIGH-REDSHIFT GALAXIES APPEAR 'NORMAL'

We have shown that there appears to be a sharp conflict between the halo mass function inferred from observations at $z \sim 4-8$ and the theoretical production of halos in the early universe. We term this the *impossibly early* galaxy problem. However, many of these estimates critically depend on galaxy spectral energy distribution templates and scaling relations derived at lower redshift. As a result, the possibility that these assumptions have broken down by $z \sim 4-8$ is a major concern, and such a breakdown would provide an easy solution to the impossibly early galaxy problem.

Lower-redshift galaxies are much more robustly understood, and follow several trends and scaling relations, both at fixed redshift and in their redshift evolution. A good test of whether high-redshift galaxies are truly similar to low-redshift galaxies, as has been strongly assumed, is to check whether they lie on the high-redshift

After transition from plasma to gas at 10^13 s (300 kyr) the protogalaxies fragmented into earth-mass hydrogen-helium planets in clumps of a trillion called protoglobularstarclusters (PGCs), as observed by Schild 1996 and predicted by Gibson 1996 as the dark matter of galaxies.



extrapolation of this behavior. As summarized below, we indeed find that early, high-redshift galaxies appear to be 'normal', including the most massive early galaxies that provide the sharpest disagreement with theoretical halo production.

Over the past few decades, there have been a series of observational results indicating that many processes in the most massive and luminous galaxies, including star formation (Cowie et al. 1996:Madau et al. 1998; Pérez-González et al. 2008) and quasar accretion (Richards et al. 2006; Labita et al. 2009; Steinhardt & Elvis 2010), occur earlier than in The early evolution of star less massive galaxies. forming galaxies is further supported by the existence of a population of massive, passive galaxies at $z \sim 2-4$ (Glazebrook et al. 2004; Daddi et al. 2005; Carollo et al. 2013; Ilbert et al. 2013; Straatman et al. 2014), which must have been massive star-forming galaxies at high redshift similar to those reported by SPLASH and CANDELS (Toft et al. 2012). Furthermore, FeII/MgII ratios in high-redshift quasars (Barth et al. 2003; Kurk et al. 2007) and ages derived from template fitting (Maraston et al. 2010) suggest that early, massive galaxies indeed form their stars very rapidly.

In contrast, Λ CDM theory requires that more massive haloes generally assemble later than less massive ones. So, reconciling the theory and observations requires that more massive galaxies must evolve far more rapidly than less massive ones. Because the dynamical time increases with mass, this rapid evolution would require a change in the baryonic processes that dominate star formation at lower redshifts. Such a model would predict that the redshift $z \sim 4-8$ universe is a period of rapid transition between the initial assembly of massive halos and the quick growth of their stellar populations.

To date, SPLASH and CANDELS find no apparent deviation from properties derived at lower redshift. Instead, they find that the trend towards more and more massive galaxies evolving earlier continues out to $z \sim 6-8$. In particular, at 0 < z < 4 it has been shown that star-forming galaxies lie on a "main sequence", with a tight correlation between the existing stellar mass and their star-formation rate (cf. Peng et al. (2010), Noeske et al. (2007)). An analysis of over two dozen studies of star-forming galaxies using different techniques for selection, for measuring stellar mass, and for measuring star formation rate shows strong agreement in both slope and redshift evolution (Speagle et al. 2014). Early, high-redshift galaxies lie on the extrapolation of this main sequence to $z \sim 6-7$.

The star-forming main sequence is well-measured for lower-mass objects at $z \sim 5-6$, with agreement between SPLASH (Steinhardt et al. 2014) and CANDELS (Duncan et al. 2014). Where stellar masses are available, the most massive early galaxies lie directly on the highmass extrapolation of this main sequence. Because the stellar mass and star formation rates are measured using different wavelengths, systematic errors from incorrect template fitting would produce incorrect inferred quantities in different ways, and likely produce a population inconsistent with the main sequence. Similarly, arbitrary deblending problems would produce outliers lying somewhere arbitrary, and thus likely off this main sequence. The redshift evolution of the star-forming main sequence is also well understood at 0 < z < 4, and the observed 4 < z < 6 star-forming main sequence has the properties produced by extrapolating that timedependence. The increase in mass towards high redshift of the N most massive star-forming galaxies (one component of what has been termed the "downsizing" problem) is also well measured (van Dokkum et al. 2010; Duncan et al. 2014; Steinhardt & Speagle 2014), and the most massive star-forming galaxies at $z \sim 6$ lie on the extrapolation of the best-fit time-dependence at 0 < z < 4.

A final sanity check on early, massive star-forming galaxies comes from quasar accretion. It is believed that there is coevolution between a galaxy and its central supermassive black hole. Quasar accretion exhibits similar behavior to star-forming galaxies in the sense that there is "main sequence"-like behavior (Richards et al. 2006; Labita et al. 2009; Steinhardt & Elvis 2010; Shen et al. 2011) with the most luminous quasars becoming more luminous and having larger black hole masses towards higher redshift. Indeed, there has historically been an "impossibly early black hole" problem similar to the impossibly early galaxies presented in this work (Mortlock et al. (2011); cf. Carr (2003), Madau & Rees (2001), Bromm & Loeb (2003)), although as we discuss in this work the star formation problem appears to be more difficult to solve.

One parameterization of the similarity between the redshift evolution of quasars and star-forming galaxies is to note that the ratio of M_* for most massive star-forming galaxies to M_{BH} for the most massive quasars is observed to be approximately 30:1 at all fixed redshifts (as shown by Steinhardt & Speagle (2014) from a liter-ature compilation). The log $M_*/M_{\odot} \sim 11.2$ galaxies at $z \sim 6$ in SPLASH have a similar ratio with early, massive quasars such as the log $M_{BH}/M_{\odot} \sim 10.08$ quasar recently reported at z = 6.4 (Wu et al. 2015). Because virial black hole mass estimates have very different systematic uncertainties than stellar mass estimates, this ratio continuing to hold is additional evidence that the properties inferred for impossibly early galaxies are likely reasonable.

Certainly at some sufficiently high redshift, these various scaling relations and correlations should break down, just as at some point stellar templates derived from low redshift will cease to be valid. It might be expected that this occurs only when the physics of star formation have changed, perhaps due to very low metallicities producing a very top-heavy IMF and even Population III stars. If so, templates may continue to be valid well above $z \sim 6-8$. The key point, however, is that the observed high-redshift population of star-forming galaxies follows the expected redshift evolution determined observationally from many lower-redshift surveys. Even the most massive, highest-redshift objects are found and analyzed using the same standard techniques that have been verified to be successful at lower redshift, and are remarkable solely because of the discrepancy between observation and ΛCDM , not because of the data.

4. LUMINOSITY FUNCTIONS AS PROBES OF HALO MASS

UV luminosity functions are one of the cheapest and most robust observations to obtain at high redshift, and can be converted to halo masses by assuming a halo mass-

3

to-light ratio. Indeed, most of the high-redshift data shown in Fig. 1 and all of those at z > 6 are derived from monochromatic UV luminosity functions (McLure et al. 2009; Lee et al. 2012; Bouwens et al. 2015), the only observations available. The main advantage of this technique over mass functions is that it places most of the potentially large uncertainty into the halo mass-to-light ratio, which can be parameterized in a single model where it is clearly exposed. In contrast, mass functions place much of the uncertainty in the details of the diverse set of spectral energy distribution models fit to each individual galaxy where they can be difficult to understand (Conroy et al. 2009).

In addition to uncertainty in the correspondance between halo mass and UV luminosity, comparing observation with theory also requires matching observations of galaxies in the midst of star formation with theoretical predictions about the time at which their halo was formed. After all, galaxies likely do not emerge fullyformed at the moment a halo virializes; the dark matter merely has to collapse gravitationally, while baryons get a later start at small masses (cf. Haiman & Loeb (1997)) and must clump and cool in order to form stars. If this process typically takes, e.g., 300 Myr for every galaxy, then a sharp rise in the halo mass function as predicted from redshift 8.0 to 4.0 would lead to a sharp rise in the UV luminosity function for corresponding galaxies from redshift 6.0 to 3.4. Because the age-redshift relation is such that delays between halo and galaxy formation lead to the UV luminosity function evolving equally rapidly with time but over a smaller range in redshift, this produces a more noticeable effect observationally.

These two uncertainties – how to match star-forming galaxy UV luminosities to halo formation in both mass and time – both lie at the heart of the key open questions concerning early galactic evolution. The time delay between assembly and later evolution depends upon the relationship between halo formation and the evolution of the galaxies that evolve inside those halos. Constraining the luminosity to halo mass ratio involves constraining the high-redshift initial mass function, dust content, and other processes involved in the formation of the first large stellar populations made by galaxies.

Because there is very little degeneracy between shifts in mass and time, if both the UV luminosity function and halo mass function are well measured independently, it should be possible to determine both shifts. Indeed, such a determination is the core idea behind abundance matching, using knowledge about clustering and measurements of number density to 'match' halos with galaxies. What we find, however, is that this matching process seems to fail at high redshift, producing unphysical results such as halo masses less than a factor of three higher than stellar masses. The sharp high-mass evolution in the halo mass function has no observed counterpart in luminosity functions, either at high redshift or over a similar period of time at lower redshift.

4.1. Halo Mass to Light Ratio Evolution

Out to z = 4.7, several studies (Hildebrandt et al. 2009; Lee et al. 2012; Finkelstein et al. 2015; McLure et al. 2009; Ouchi et al. 2009)) imply that the halo mass-to-light ratio is nearly constant. However, this ratio must evolve at higher redshifts to reconcile the

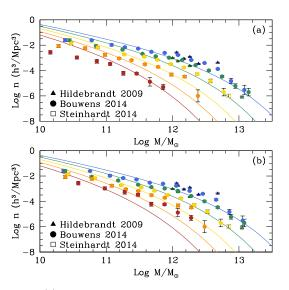


FIG. 2.— (a) Expected halo mass functions as in Fig 1, assuming a maximal possible (unphysical) evolution in M_{halo}/L_{UV} . All stars are taken to have formed in one immediate burst at z = 8, which is ruled out observationally. This could remove the problem directly at z = 8 where this model is tuned, but fails at all lower redshifts, where the stellar populations have non-zero ages. Moreover, the strongest discrepancies occur on the high-mass end, which is currently not available at z > 6 due to the small area covered by CANDELS. (b) Expected halo mass functions with M_{halo}/L_{UV} evolving due to a stellar population starting at low metallicity and aging along the star-forming main sequence, as described in § 4.1.1. Such a model would be reasonable given observational constraints, but cannot reconcile observation with theory.

UV luminosity function with hierarchical merging (Fig. 1). It is now natural to consider how large of a change in the halo mass to luminosity ratio would be required to reconcile observation with theory.

For instance, at a fixed monochromatic luminosity of, for example, $M_{1600,AB} = -21$, there is a 1.5 dex decrease in number density from z = 4 to 8 (Bouwens et al. 2015). At $z \sim 4$, clustering analysis shows that this corresponds to a halo mass of $\log M_{Halo}/M_{\odot} = 12.4$ (Hildebrandt et al. 2009). In the most (very likely overly) optimistic scenario, in which there is no time delay between halo and galaxy formation, the observed number density for $M_{1600,AB} = -21$ galaxies at z = 8corresponds to the number density of $\log M_{Halo}/M_{\odot} =$ 11.6 halos. Thus, a sharp evolution of 0.8 dex in M_{Halo}/L_{UV} would be required from z = 4 to 8. We consider in the remainder of this section whether this evolution is plausible.

4.1.1. Stellar Evolution Models

One source of a change in M_{Halo}/L_{UV} is aging of the stellar population. If all of the stars in a galaxy formed in one short burst at z = 8, the M_*/L_{UV} ratio, and by extension M_{Halo}/L_{UV} , might change by nearly as much as ~ 0.8 dex between z = 8 and z = 4 (as derived from BC03 models, Bruzual & Charlot (2003)). However, this would require these galaxies by z = 4 to have stellar populations nearly 1 Gyr old (and thus appear passive), and there should be a significant population of high-redshift starbursting galaxies. Instead, massive galaxies at these redshifts are almost exclusively star-forming (Ilbert et al. 2010; Lee et al. 2012; Ilbert et al. 2013; Stefanon et al. 2013; Steinhardt et al. 2014), typically with < 100 Myr

old stellar populations. Furthermore, there is an apparent drop in the density of extreme starburst galaxies towards higher redshift (Casey et al. 2012), contradicting the required evolution. Even discarding these apparently contradictory observations, this sharp shift is not quite enough to reconcile observed luminosities with halo mass functions (Fig. 2a). It is possible in this unphysical model to drive the inferred stellar masses low enough to avoid a problem directly at the redshift when all of the star formation is assumed to take place (z = 8 in this example), but it will reappear a short time later and is as sharp of a conflict as before by z = 6.

A more realistic scenario (Fig. 2b) might involve an initial stellar population that formed in one rapid burst, perhaps as early as z = 12 (Planck Collaboration et al. 2015), followed by evolution along the star-forming main sequence until observed at z = 4 - 8. If the time dependence of the star-forming main sequence at z > 6 can be extrapolated from the best-fit evolution at z < 6 (as determined by, e.g., Speagle et al. (2014)), it will be nearly constant at higher redshifts because of the short gap in elapsed time. Thus, SFR $\propto M_*^{0.7}$, with the stellar age increasing from an initial small value to asymptotically approach 50-150 Myr. depending upon redshift. This is also insufficient to reconcile observation with theory (Fig. 2b).

However, if we ignore the inconsistency between predicted halo masses and inferred baryon masses, this effect might explain the puzzling results of Finkelstein et al. (2015). They used mass-to-light ratios to determine M_* and abundance matching to determine M_{Halo} from CANDELS, arguing that the M_{Halo}/M_{baryon} appears to evolve from ~ 40 : 1 at $z \sim 8$ to ~ 100 : 1 by $z \sim 4$, similar to the overall ratio of 70:1 by low redshift (Planck Collaboration et al. 2015). In the absence of exotic high-energy physics, dark matter would collapse at least as early as baryons. Therefore, it is difficult to explain how this ratio can increase over time.

However, a stellar population aging due to evolution along the star-forming main sequence provides an alternative explanation. Consider a low-metallicity galaxy beginning with a rapid starburst at z = 10 followed by main sequence star formation. As the galaxy grows, the average age of the stellar population increases as well, and M_*/L_{UV} increases from z = 8 to z = 4. Using the z = 4 value of M_*/L_{UV} at all redshifts will correctly estimate M_* at z = 4, but overestimate M_* by a factor of 2-3 at z = 8. Assuming that M_{baryon}/M_* remains constant, correcting the stellar masses would produce $M_{Halo}/M_{baryon} \sim 100:1$ at z=8. Thus, a reasonable evolution in the age of stellar populations could reconcile abundance matching with our expectation of constant M_{Halo}/M_{baryon} and M_{baryon}/M_* if the problems with relative density and assembly time of the halos are ignored.

4.1.2. Other Explanations

Are there other ways to rapidly change the halo mass to UV luminosity ratio in order to explain the observed mismatch? One possibility is to allow for rapid evolution in the initial mass function (IMF). The IMF is expected to be substantially the same across cosmic time, even at $Z \sim 0.01$, similar to what is seen in the lowest-metallicity stellar populations in nearby dwarf galaxies (Dias et al.

Halo Occ.	Baryon Frac	SF Time	M_{halo}/M_{\odot}	z_{form}
10%	100%	Instant	5×10^{11}	5.5
100%	30%	Instant	2×10^{12}	5.5
100%	100%	$150 \mathrm{~Myr}$	5×10^{11}	6.4
100%	10%	(-1.1 Gyr)	5×10^{12}	3.0
		TADLE 1		

TABLE 1 VARIOUS COMBINATIONS OF PARAMETERS PRODUCING THE OBSERVED NUMBER DENSITY OF $10^{11} M_{\odot}$ Galaxies at z = 5.5.

2010; Fagotto et al. 1994). Thus, a much top-heavier IMF would either require a new understanding of early star formation or even the possibility that at z = 6, there remain residual massive stars from early stellar populations that formed at even lower-metallicities. Because massive main sequence stars have very short lifetimes, this is also unlikely.

The other possibility is that the halo mass to stellar mass ratio might have evolved. The standard ratio comes from a combination of expecting that 10% of baryons have condensed into stars (Leauthaud et al. 2012) and that there is a 6:1 dark matter to baryonic matter ratio (Planck Collaboration et al. 2015). To change this ratio by 0.8 dex would either require a complete absence of dark matter at z = 8 or that nearly 100% of baryons end up in stars at high redshift, both of which would likely require new physics that alters halo mass functions as well.

In conclusion, a possible solution for the disagreement between hierarchical merging and observation is a change in our theory of early star formation, so that we cannot easily convert between observed luminosities and halo mass. Such a solution would be intriguing in its own right, with implications discussed further in § 6.

5. PRODUCING MASSIVE GALAXIES IN EARLY HALOS

Having considered the extent to which observations of high-redshift galaxies might be malleable, it is important to do the same for our theoretical understanding of hierarchical merging. Although the baryonic physics involved in star formation is quite complex and there are multiple definitions of halo mass used in describing the results of simulations, there is broad consensus on how dark matter behaves and on the number density and size of the massive halos that they form. Explaining an observed number density of galaxies in terms of the density of formed halos depends upon three parameters: (1) The fraction of halos containing a galaxy, or halo occupation rate which is measured to be $\sim 40\%$ at $z \sim 5$ (Hildebrandt et al. 2009); (2) The fraction of baryons converted into stars, which can be parameterized and is 10% at low redshift (Leauthaud et al. 2012); and (3) The amount of time required after virialization for those stars to have formed which will translate into a Halo-mass to light ratio and is parameterized by stellar population models. We display in Table 1 various combinations of these parameters could produce the observed number density of $2 \times 10^{-5} \text{Mpc}^{-3}$ for $M_* = 10^{11} M_{\odot}$ galaxies at z = 5.5.

We find that each of these combinations requires implausible physics, such as 100% of baryons being turned into stars instantly upon halo virialization, or contradicts other observational results. For example, several combinations require halo masses below $10^{12} M_{\odot}$. However, at 3.1 < z < 4.7, Hildebrandt et al. (2009) used cluster-

5

ing measurements in CFHTLS to find that galaxies at 25.5 mag are found in halos of $\log M_{halo}/M_{\odot} = 12.3$. A similar ratio would yield $\log M_{halo}/M_{\odot} = 12.8$ for massive galaxies at z = 6. Finkelstein et al. (2015) use CANDELS observations to argue that the dark matter to baryon ratio decreases towards higher redshift, so that the halo mass to stellar mass ratio is 50:1 at z = 6 and 40:1 at z = 7. This would correspond to $\log M_{halo}/M_{\odot} = 12.7$.

In summary, solutions that give a plausible halo occupation fraction require an implausibly short timescale for star formation, a much higher fraction of baryons to be converted into stars than the 10% in current models, or both. Any solution with a standard ratio between the halo mass and stellar mass of between 50:1 and 100:1 $(M_{halo} = 5 \times 10^{12} - 10^{13} M_{\odot})$ requires most of the star formation to occur well in advance of initial collapse and virialization.

5.1. Massive Galaxies in Merger Simulations

Extensive effort has been put into studying the formation of massive galaxies and their dark matter halos through numerical simulations. The vast difference in both scale and dominant physical processes between hierarchical merging and star formation means that simulations cannot investigate both processes directly, but rather use semi-analytical prescriptions for connecting the properties of massive galaxies to their halos.

These prescriptions attempt to model baryonic physics on a very macroscopic level and are drawn from lowerredshift relationships observed between galaxies and their host halos. However, extrapolating these relationships often leads to unphysical results: the Millennium simulation (Springel et al. 2005) can produce $M_* = 10^{11} M_{\odot}$ galaxies at z = 6, but they live in dark matter halos with $M = 10^{11.3} M_{\odot}$. This is a very small halo mass to stellar mass ratio on several fronts: Theoretically, it would require the baryons to cluster in advance of much of the dark matter, as well as very nearly all baryons to have ended up in stars by z = 6. Observationally, it would be in conflict with the Hildebrandt et al. (2009) and Finkelstein et al. (2015) halo mass to stellar mass ratios discussed in the previous section.

The Illustris simulation (Vogelsberger et al. 2014b; Sparre et al. 2015; Wellons et al. 2015) picks a set of baryonic relationships that avoids these unphysical extrapolations, resulting in a stellar mass function and luminosity function that look similar to the halo mass function. As a result, the simulated number densities of massive galaxies are consistent with observation out to $M_* \sim 10^{10} M_{\odot}$, but very few galaxies are produced with $M_* > 10^{10.5} M_{\odot}$, disagreeing with the observed number densities at that mass and redshift.

The conclusion from these simulations is that there is broad consensus on the halo mass function, but considerable freedom in matching those halo masses to galactic properties. Even given that freedom, matching observations would require a sharp disconnect between the baryons in massive galaxies and their dark matter halos. Specifically, simulations are consistent with typical galaxies at these redshifts, but cannot produce the earliest, most massive galaxies seen at z > 4 with the introduction of reasonable physics. Rather, then, understanding these galaxies appears to require additional physics not yet included in these simulations, whether baryonic physics relating to star formation or high-energy physics altering the timing of massive halo formation.

6. DISCUSSION

We have shown that recent observations of highredshift galaxies are inconsistent with current theoretical models of galactic assembly. As a general principle, when theory and observation disagree, it is historically best to believe the observational result. However, in this case the observations also rely on untested theoretical assumptions. Thus, something is wrong, but what? We can divide the possible flaws and explanations into three possible categories:

1. Failed Template Fitting or Redshift Determination: If the measurements are wrong, it is most likely not in the redshifts (as spectroscopic redshifts exist for many, albeit less massive galaxies at z > 5) but rather in the assumption that templates derived from lower-redshift galaxies can be used at z = 6. This implies that the halo mass to monochromatic luminosity ratio changes sharply above z = 4. As discussed in § 4.1, the most likely explanation for this evolution would be a sharply top-heavier IMF at higher redshifts. This can potentially be tested in the near future using supernova rates, and certainly following the launch of JWST.

Later spectroscopy confirmed that low-redshift templates yielded correct results for inferred quantities such as stellar mass out to z < 3. If this breaks down by $z \sim 6$, it would mean that purely photometric surveys are now insufficient, as new models must be developed and observationally tested by JWST. It is inevitable that at some point astronomers must encounter this problem, but would be unpleasant to discover that it happens at a lower redshift than currently believed.

- 2. New Clustering Physics: Another possibility is that halos indeed collapse earlier than allowed by current models, something that would simultaneously solve the high-redshift massive quasar problem as well. Current collapse times are derived from gravity acting on perturbations that can be confirmed using cosmic microwave background measurements, and therefore a much more rapid collapse of the halos would require the introduction of new high-energy physics. Possible solutions here might then provide exciting new constraints on the nature of dark energy or dark matter. It should be noted that many dark matter models under current consideration are warm dark matter, which would suppress the $z \sim 6$ halo mass function rather than enhance it (Gao & Theuns 2007). Dark energy with w > -1 could enhance early structure formation, although cosmic microwave background observations (Planck Collaboration et al. 2015) create considerable tension with the w > -0.95 required to solve this problem (O'Hara et al. 2006; Gladders et al. 2007)
- 3. Early Star Formation: A baryonic solution is instead to allow main sequence star formation much

Kroupa (2012) data, Fig. 2, Journal of Cosmology Vol 18, suggests the dark matter planets in all galaxies have a constant mass of 10^44 kg each. See attached Figure.

The Impossibly Early Galaxy Problem

earlier than the initial collapse of halos. Such ideas would need to evade difficult constraints from both low-redshift observations, as well as solve the problem of cooling to form small stars at low metallicities. We further note that if initial stars form in small clumps rather than in fully-formed protogalaxies, the "clumpyness factor" in reionization (Ouchi et al. 2009) will be much higher than expected, resulting in far more rapid reionization from star formation alone than currently expected.

HGD first stars form at 300 kyr, not 300 Myr.

All three answers carry major consequences for both our current understanding of the initial stages of galactic formation and our future plans for studying high-redshift galaxies. So, better observations are needed. There is considerable hope that followup observations will help to determine whether the first of these three explanations

- Barth A. J., Martini P., Nelson C. H., Ho L. C., 2003, ApJ, 594, L95
- Bouwens R. J., Illingworth G. D., Oesch P. A., et al., 2015, ApJ, 803, 34
- Bromm V., Loeb A., 2003, ApJ, 596, 34
- Bruzual G., Charlot S., 2003, MNRAS, 344, 1000
- Caputi K. I., Ilbert O., Laigle C., et al., 2015, arXiv:1505.05721 Carollo C. M., Bschorr T. J., Renzini A., et al., 2013, ApJ, 773,
- 112
- Carr B. J., 2003, in Quantum Gravity: From Theory to
- Experimental Search, edited by D. Giulini, C. Kiefer, & C. Laemmerzahl, vol. 631 of Lecture Notes in Physics, Berlin Springer Verlag, 301–321
- Casey C. M., Berta S., Béthermin M., et al., 2012, ApJ, 761, 140
- Conroy C., Gunn J. E., White M., 2009, ApJ, 699, 486 Cowie L. L., Songaila A., Hu E. M., Cohen J. G., 1996, AJ, 112, 839
- Daddi E., Renzini A., Pirzkal N., et al., 2005, ApJ, 626, 680
- Dias B., Coelho P., Barbuy B., Kerber L., Idiart T., 2010, A&A, 520, A85
- Duncan K., Conselice C. J., Mortlock A., et al., 2014, MNRAS, 444, 2960
- Fagotto F., Bressan A., Bertelli G., Chiosi C., 1994, A&AS, 105, 29
- Finkelstein S. L., Song M., Behroozi P., et al., 2015, arXiv:1504.00005
- Fontana A., Salimbeni S., Grazian A., et al., 2006, A&A, 459, 745
- Gao L., Theuns T., 2007, Science, 317, 1527
- Gladders M. D., Yee H. K. C., Majumdar S., et al., 2007, ApJ, 655.128
- Glazebrook K., Abraham R. G., McCarthy P. J., et al., 2004, Nature, 430, 181
- Grazian A., Fontana A., Santini P., et al., 2015, A&A, 575, A96
- Grogin N. A., Kocevski D. D., Faber S. M., et al., 2011, ApJS, 197.35
- Haiman Z., Loeb A., 1997, ApJ, 483, 21
- Hildebrandt H., Pielorz J., Erben T., van Waerbeke L., Simon P., Capak P., 2009, A&A, 498, 725
- Ilbert O., McCracken H. J., Le Fèvre O., et al., 2013, A&A, 556, A55
- Ilbert O., Salvato M., Le Floc'h E., et al., 2010, ApJ, 709, 644
- Kurk J. D., Walter F., Fan X., et al., 2007, ApJ, 669, 32
- Labita M., Decarli R., Treves A., Falomo R., 2009, MNRAS, 399, 2099
- Leauthaud A., Tinker J., Bundy K., et al., 2012, ApJ, 744, 159
- Lee K.-S., Ferguson H. C., Wiklind T., et al., 2012, ApJ, 752, 66 Lovell M. R., Frenk C. S., Eke V. R., Jenkins A., Gao L., Theuns
- T., 2014, MNRAS, 439, 300
- Madau P., Pozzetti L., Dickinson M., 1998, ApJ, 498, 106

is the right one.

Rather than speculate as to which explanation is best, we instead stress that the high-mass objects coming out of high-redshift surveys are now critically important. Future surveys should concentrate on finding and characterizing these objects in sufficient numbers to constrain how these galaxies and their halos co-evolve. Since the earliest, most massive galaxies are rare, wide area surveys on the > 1 degree scale will be needed. These objects are no longer merely an extra point or two in the last panel of a figure, but rather pose a key problem at the heart of high-redshift extragalactic astronomy, and need to be given corresponding attention.

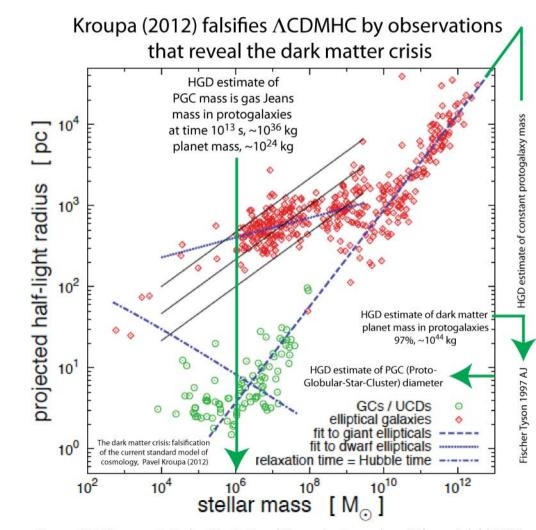
The authors would like to thank Michaela Bagley, Andreas Faisst, Hendrik Hildebrandt, Olivier Le Fevre, Nick Lee, Surhud More, and Dave Sanders for helpful comments.

REFERENCES

- Madau P., Rees M. J., 2001, ApJ, 551, L27
- Maraston C., Pforr J., Renzini A., et al., 2010, MNRAS, 407, 830 McLure R. J., Cirasuolo M., Dunlop J. S., Foucaud S., Almaini
- O., 2009, MNRAS, 395, 2196
- Mortlock D. J., Warren S. J., Venemans B. P., et al., 2011, Nature, 474, 616
- Murrayge S. G., Power C., Robotham A. S. G., 2013, Astronomy and Computing, 3, 23
- Noeske K. G., Weiner B. J., Faber S. M., et al., 2007, ApJ, 660, L43
- O'Hara T. B., Mohr J. J., Bialek J. J., Evrard A. E., 2006, ApJ, 639.64
- Ouchi M., Mobasher B., Shimasaku K., et al., 2009, ApJ, 706, 1136
- Peng Y.-j., Lilly S. J., Kovač K., et al., 2010, ApJ, 721, 193
- Pérez-González P. G., Rieke G. H., Villar V., et al., 2008, ApJ, 675.234
- Planck Collaboration, Ade P. A. R., Aghanim N., et al., 2015, arXiv:1502.01589
- Richards G. T., Strauss M. A., Fan X., et al., 2006, AJ, 131, 2766 Shen Y., Richards G. T., Strauss M. A., et al., 2011, ApJS, 194,
- 45
- Sheth R. K., Mo H. J., Tormen G., 2001, MNRAS, 323, 1
- Sparre M., Hayward C. C., Springel V., et al., 2015, MNRAS, 447, 3548
- Speagle J. S., Steinhardt C. L., Capak P. L., Silverman J. D., 2014, ApJS, 214, 15
- Springel V., White S. D. M., Jenkins A., et al., 2005, Nature, 435, 629
- Stefanon M., Marchesini D., Rudnick G. H., Brammer G. B., Whitaker K. E., 2013, ApJ, 768, 92
- Steinhardt C. L., Elvis M., 2010, MNRAS, 406, L1
- Steinhardt C. L., Speagle J. S., 2014, ApJ, 796, 25
- Steinhardt C. L., Speagle J. S., Capak P., et al., 2014, ApJ, 791, L25
- Straatman C. M. S., Labbé I., Spitler L. R., et al., 2014, ApJ, 783, L14
- Toft S., Gallazzi A., Zirm A., et al., 2012, ApJ, 754, 3
- van Dokkum P. G., Whitaker K. E., Brammer G., et al., 2010, ApJ, 709, 1018
- Vogelsberger M., Genel S., Springel V., et al., 2014a, MNRAS, 444. 1518
- Vogelsberger M., Genel S., Springel V., et al., 2014b, Nature, 509, 177
- Wellons S., Torrey P., Ma C.-P., et al., 2015, MNRAS, 449, 361 Wu X.-B., Wang F., Fan X., et al., 2015, Nature, 518, 512

Answers to the three questions raised in the conclusions are provided by HGD cosmology, for which no "tensions" exist between theory and observations. Protogalaxies are formed on turbulent vortex lines during the plasma epoch as expected from fluid mechanics, with the predicted size, mass, and density. No cold dark matter. No dark energy. No accelerated rate of expansion. No CDM halos. No reionization. No massive stars. HGD is true. LCDMHC is not. CHG

7



Kroupa (2012) supports Hydro-Gravitational-Dynamics Cosmology (Gibson, Schild 1996)