

The Earth cooled; organic material formed

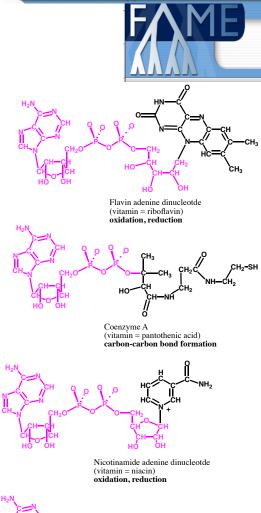
Westheimer



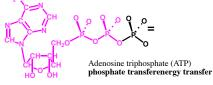
RNA molecules able to catalyze templatedirected synthesis of RNA (with replicable errors) emerged.

Darwinian evolution began with **RNA** the sole genetically encoded part of biocatalysts; **RNA** cofactors emerged, now throughout terran life.

Rich, A. (1962). On the problems of evolution & biochemical information transfer. in *Horizons In Biochemistry* (eds. M. Kasha, B. Pullmann) 103-126. Academic Press, New York.



ne foundation for applied molecular evolution



DNA then emerged to "do" genetics; proteins to "do" catalysis.

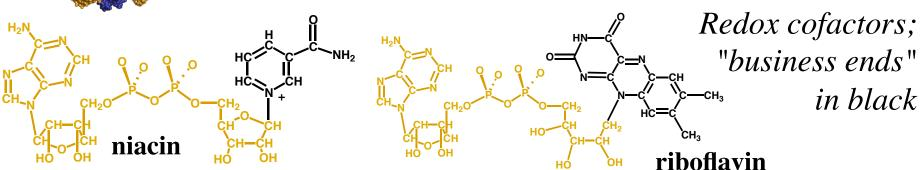


Standard model explains ...

DNA \leftarrow \rightarrow messenger RNA \rightarrow proteins and avoids the chicken-or-egg problem

The ribosome, the machine that *makes* **proteins**, is an **RNA** catalyst

The **RNA** pieces of cofactors used in metabolism make sense as handles arising at a time when RNA is all that one had.



Self-sustaining molecular system that can be replicated with errors, with the errors themselves replicable.



The RNA world must have had a complex metabolism, including redox metabolism (flavin, niacin), Claisen carboncarbon bond forming (coenzyme A), one carbon transfer (Sadenosylmethionine), and phosphate metabolism (ATP). **It would have been ecologically diverse**, for the same reason that the modern biosphere is. **It made efforts** to expand the catalytic potential of RNA

before it invented proteins (modified RNA bases).

It may be the most abundant kind of life in the cosmos today.

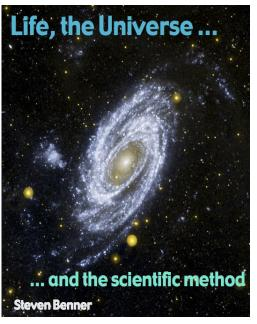
Harold White (1976); Cornelius Visser, Richard Kellogg (1978) Benner et al. (1989) Modern metabolism as a palimpsest of the RNA world. *Proc. Nat. Acad. Sci.* **86**, 7054-7058

And then the troubles begin...



We should be able to construct in the modern laboratory components of the RNA world from "prebiotic precursors", *especially since we have "intelligent design" capability and biochemistry suppliers unavailable to the prebiotic world*.

Compared to the prebiotic Earth, modern molecular biologist have the power of gods.



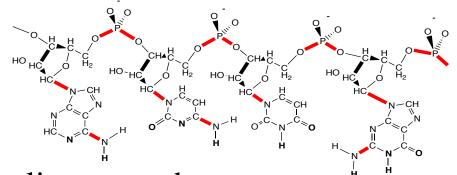
estheimer



50 years of failure, but instructive failure. **Follow the "paradoxes"**

Westheimer Some of the paradoxes in the RNA-first model for life's origins

- Tar paradox: Give energy to organic matter but no access to Darwinian evolution, one gets tar, not RNA building units. *Well validated, from the kitchen to the coal field*.
- Oligomer entropy paradox. Even if we get units, high concentrations needed to get oligomers.

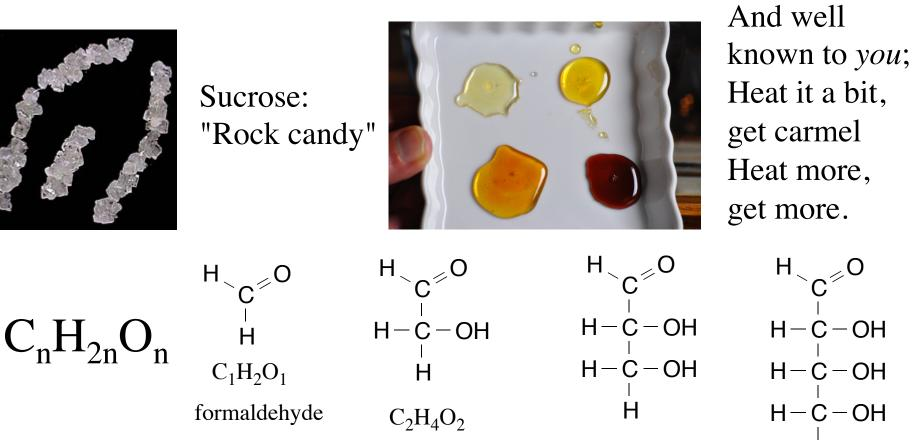


- Water paradox. Even if we get oligomers, they are hard to make in water and, if made, are destroyed by water.
- Single biopolymer paradox. Even if we get the oligomers, the needs of catalysis contradict the needs of genetics.
- Even if RNA is a good compromise for catalysis vs. genetics, destructive catalysts >> productive catalysts.

Westheimer The tar paradox is especially well known with sugars







glycolaldehyde

glyceraldehyde

 $C_3H_6O_3$

 $C_{5}H_{10}O_{5}$

H - C - OH

Unfortunately, RNA has a sugar component (R)

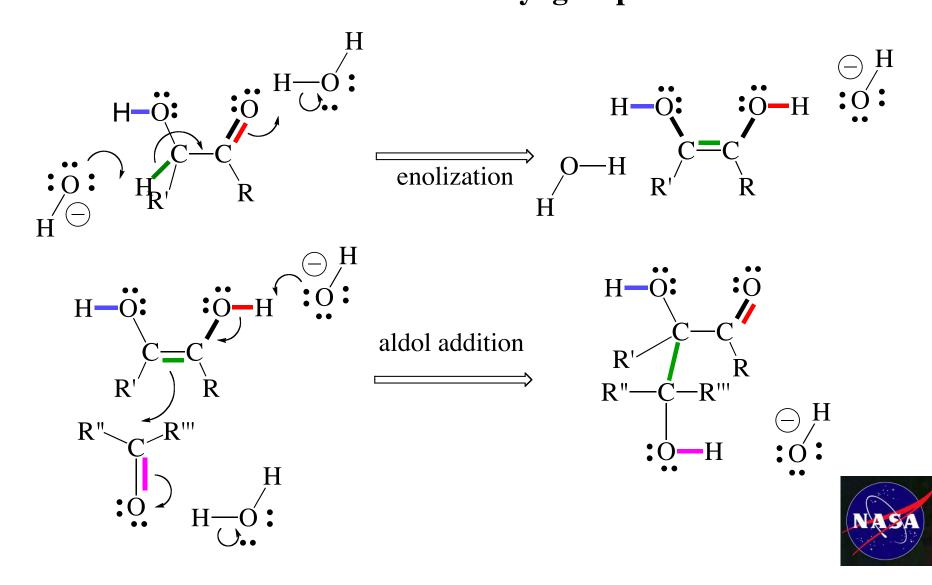
ribose

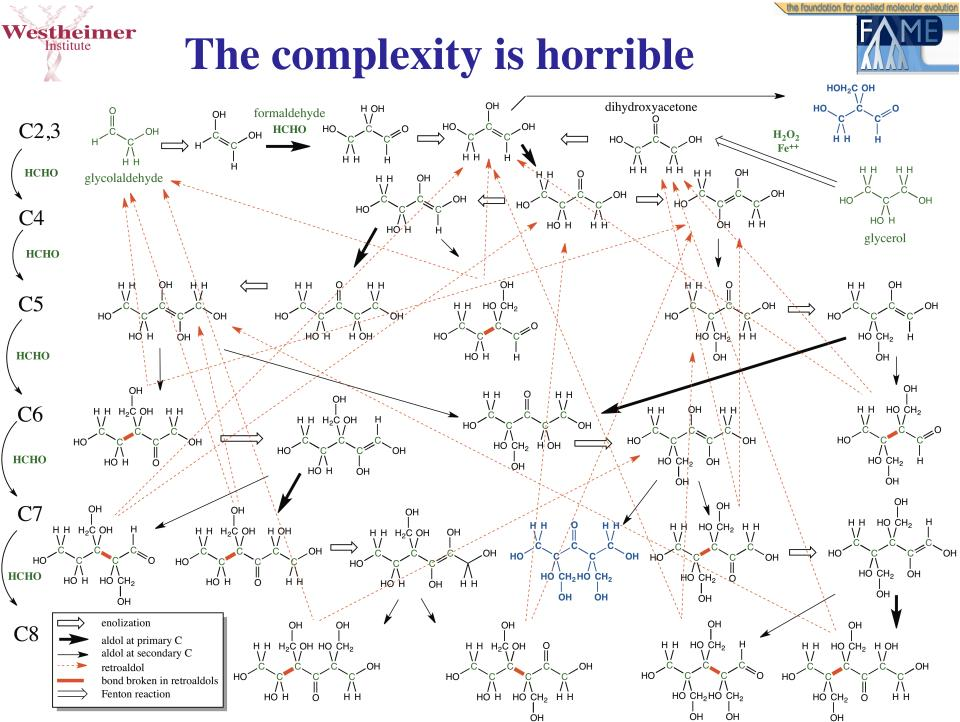
Н

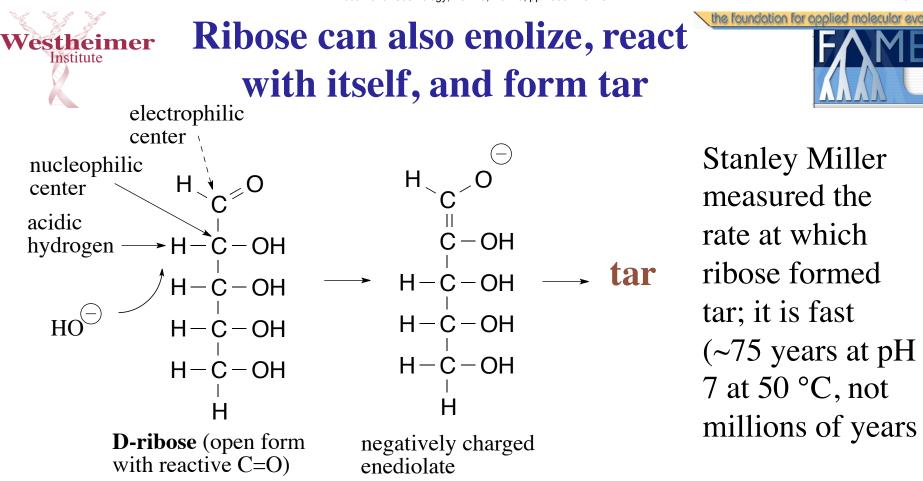




enolization/aldol addition Note the C=O carbonyl group








Larralde, Robertson, and Miller (1995) Rates of decomposition of ribose and other sugars. Implications for chemical evolution. *Proc. Natl. Acad. Sci. USA* <u>92</u>, 8158

"stability considerations preclude the use of ribose and other sugars as prebiotic reagents It follows that ribose and other sugars were not components of the first genetic material..."

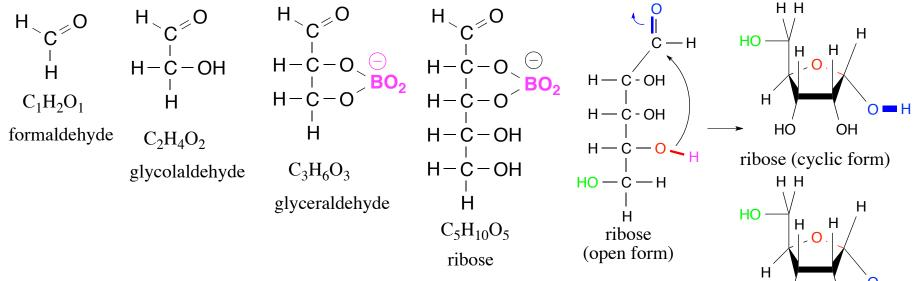


But origins occurred in a mineral environment

Sugars have adjacent hydroxyl (-OH) groups **Borate** binds adjacent hydroxyl groups **Borate** binds ribose; prevent its tar-ization **Borate** guides reaction of carbohydrates





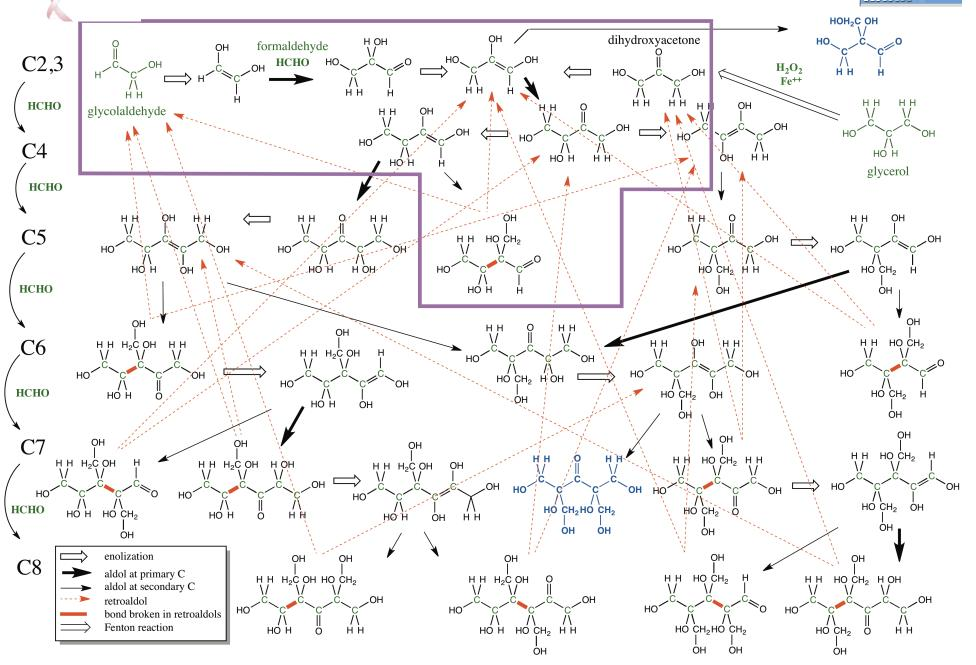


Ricardo, A., Carrigan, M.A., Olcott, A., Benner, S.A. (2004)
Borate minerals stabilize ribose. *Science* 303, 196
Kim, et al. (2011) Synthesis of carbohydrates in mineral-guided prebiotic cycles. *J. Am. Chem. Soc.* 133, 9457-9468

Westheimer

Institute

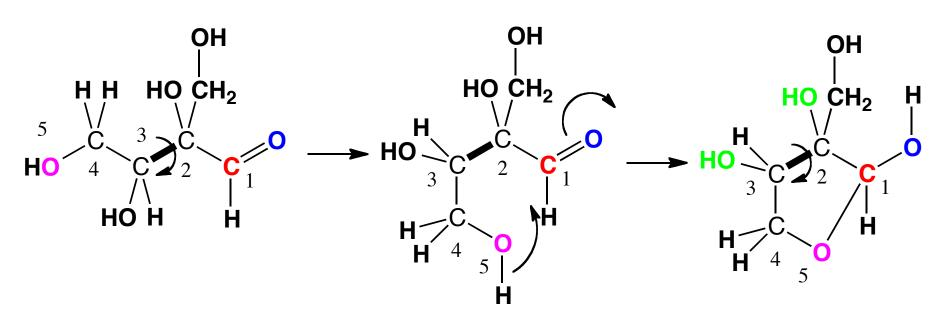
Borate constrains reactivity





lation for applied molecular evolution.

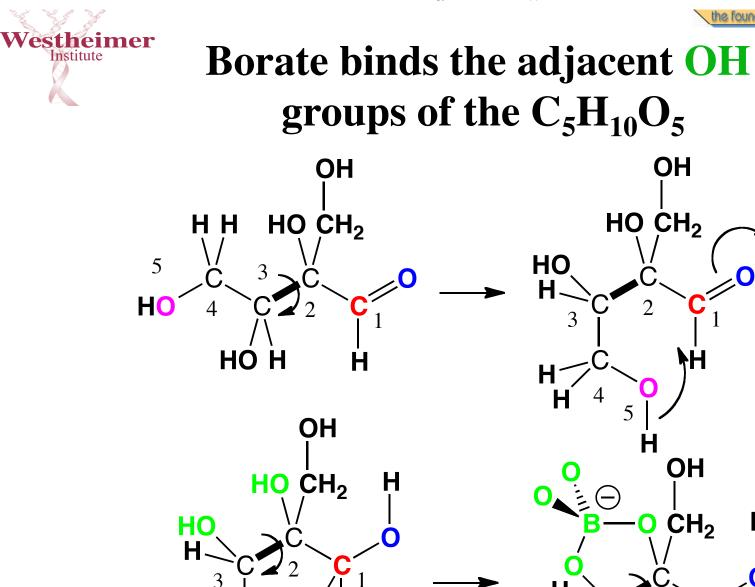
Forming a ring removes C=O, stabilizing the carbohydrate



A 5-membered ring, or a 6-membered ring is stable; thus, an oxygen (\mathbf{O}) must be 5 or 6 (count 'em) atoms in the chain from the C=O carbon atom

Borate can bind the adjacent OH groups



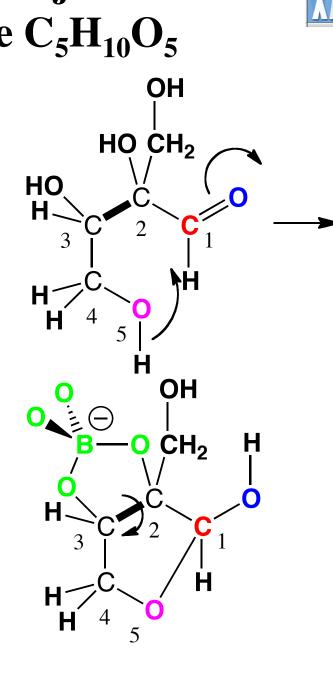


Η

н

5

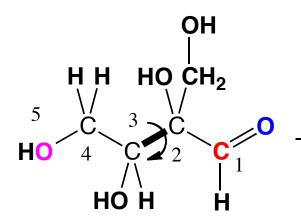
Η

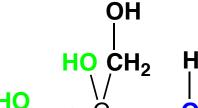


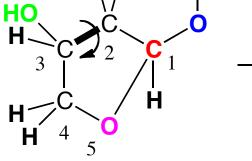
e foundation for applied molecular evolution

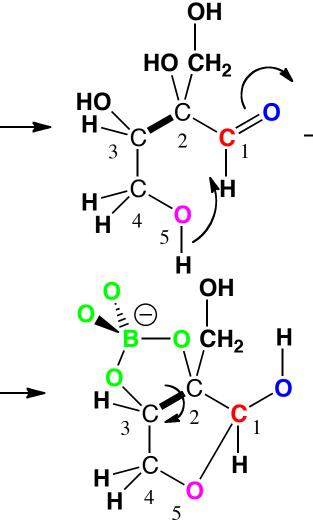


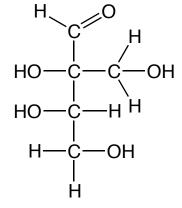




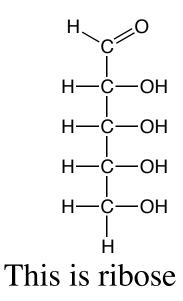




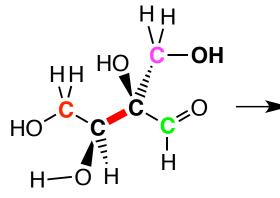


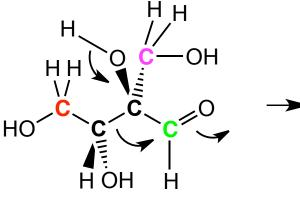


Borate gives you this branched sugar



Westheimer Molybdenum (+6) minerals convert the branched 5-carbon sugar into ribose



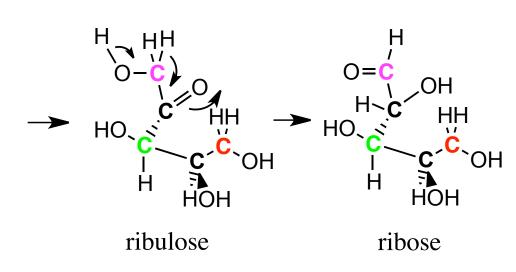


from borate-moderated formose process (Kim et al., 2011)

Bilik reaction catalyxed by Mo(6+)

HO.

н



pH 6-7, minutes, *no tar*. This kind of result surprises carbohydrate chemists.


HOH



ЭH

Allralina ha

Alkaline borate is in igneous rocks





Westheimer

Institute



Peridot in basalt generates the base

Tourmaline (borate)

Borate excluded from silicates, comes to surface in igneous rocks, easily weathered, most salts water soluble, collect in dry basins. Peridot in basalt weathers to creates alkali. --> Borate moderated formose

Wulfenite (molybdate)

Evaporite minerals saturated borate Colemanite= boron, calcium, oxygen, hydrogen









Death Valley



We make (and sell) "origins of life" jewelry



Apatite (phosphate) Tourmaline (borate) Peridot (alkali) Wulfenite (molybdate) Citrine (chirality) Black diamond (carbon)

Orders to: Kellie Rucker krucker@ffame.org

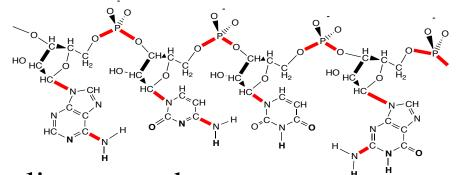
oundation for applied molecular



Five paradoxes in the RNAfirst model for life's origins



- Tar paradox: Give energy to organic matter but no access to Darwinian evolution, one gets tar, not RNA building units. *Mineral interactions can manage this problem.*
- Oligomer entropy paradox. Even if we get units, high concentrations needed to get oligomers.

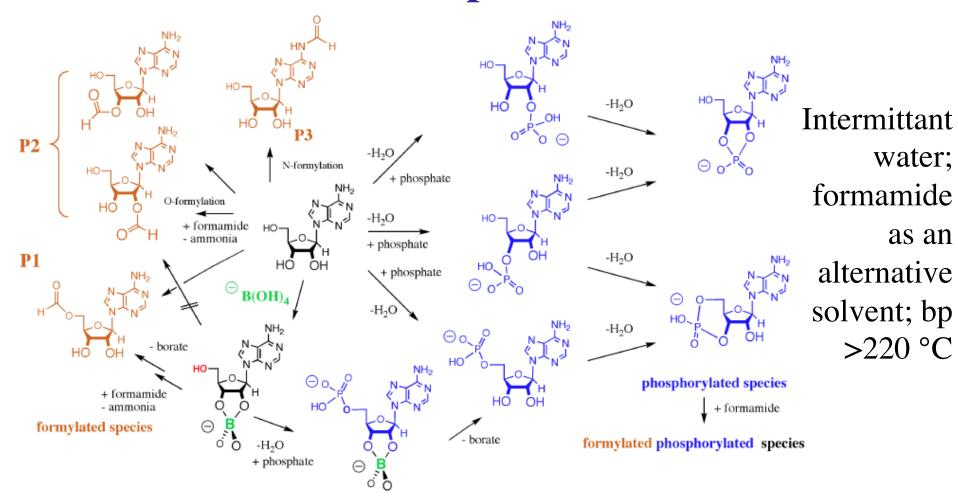


- Water paradox. Even if we get oligomers, they are hard to make in water and, if made, are destroyed by water.
- Single biopolymer paradox. Even if we get the oligomers, the demands for catalysis contradict those for genetics.
- Even if RNA is a good compromise for catalysis and genetics, destructive catalysts >> productive catalysts.



The desert helps solve the water paradox

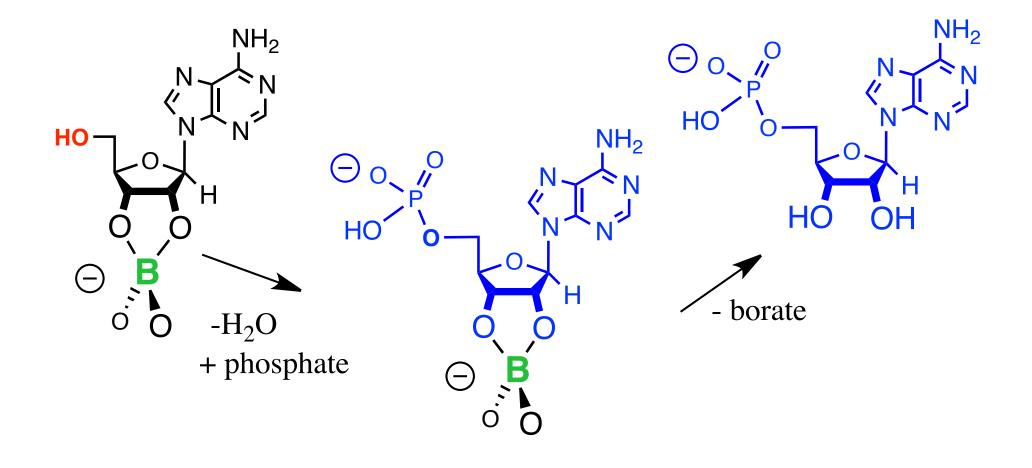




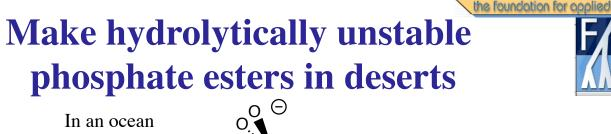
Furukawa, Y., Kim, H.-J., Hutter, D., Benner, S. (2015) Regiophosphorylation in borate-formamide. *Astrobiology* **15**, 259-267



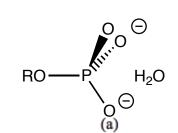
Solvent is formamide Borate minerals control where phosphate goes



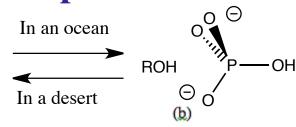
foundation for applied molecular evolution



16.00 18.00 20.00 22.00 24.00



Westheimer



5-440

2.00 4.00 6.00 8.00 10.00 12.00 14.00

0.14

0.10


0.08

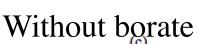
0.04

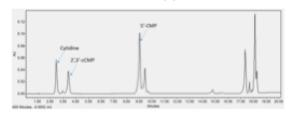
0.02

0.00


₹ 0.06















With borate



Hyo-Joong Kim

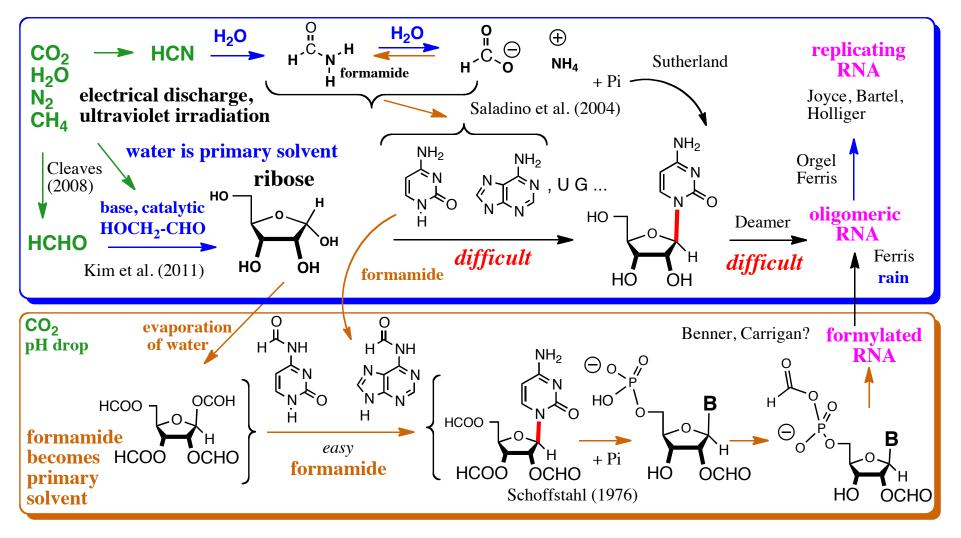


Need an alternative solvent; formamide or urea (from cyanide and cyanate)



Discontinuous Model for RNA synthesis

Every step has experimental support



Key: in the atmosphere

in the aquifer;

in the desert: **Nucleophilic Context** Electrophilic Context







Hazen & Grew: Cannot have borates on early Earth;

Too young for the lithosphere to have churned to concentrate scarce borate (2010). **Benner.** Why not

concentrate borate in the hydrosphere? (2012) **Van Kranendonk** found tourmalines with borate in 3.5 Ga rocks (2014)



What can you give me by way



Tourmalines, colemanite, and other borate minerals are formed only if scarce boron is enriched

Molybdates are highly oxidized

But is Earth sufficiently oxidized to have molybdenum +6?


dation for applied molecular evolutio

What do you need?



Kirschvink. The Discontinuous Synthesis of RNA is impossible on early Earth

Models for planetary formation suggest that the inventory of water on early Earth did not leave *any* dry land before continental drift.



Waterworld Scarce borate and molybdate diluted into a global ocean; huge tides inundate low lying land every four hours




dation for applied molecular

the foundation for applied molecular evolution


But Mars has always had less water





Life originated on Mars?

Intermittant water. More oxidized? More molybdate? Borate concentrated?





The Kirschvink Modification of the Benner Model



Move it to Mars, where water was never as abundant and oxidation level has always been higher. *Perhaps borate-sugars there today*.

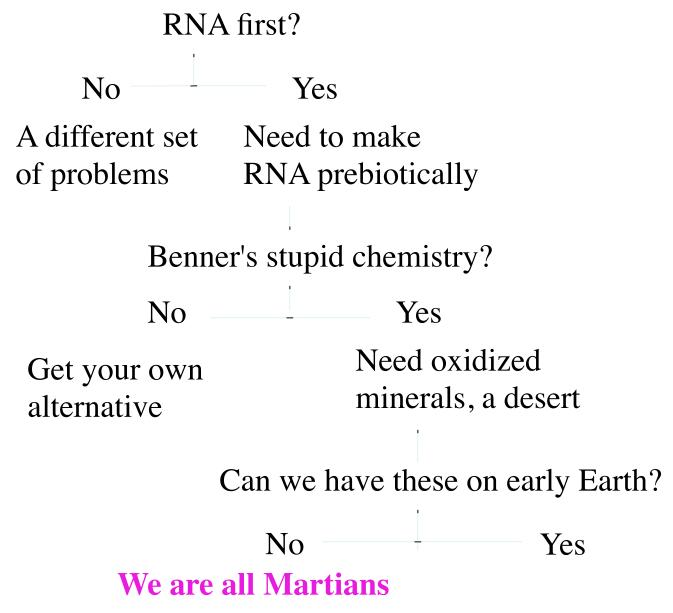






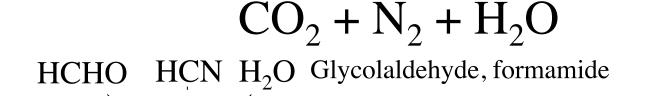








Semi-continuous Synthesis Model





Hyo-Joong Kim, Marc Neveu



A desert on Earth? A valley on Mars?



foundation for applied molecular evolutio



Five paradoxes in the RNAfirst model for life's origins



- Tar paradox: Give energy to organic matter but no access to Darwinian evolution, one gets tar, not RNA building units. *Mineral interactions can manage this problem.*
- Oligomer entropy paradox. Even if we get units, high concentrations needed to get oligomers.



- Water paradox. Even if we get oligomers, they are hard to make in water and, if made, are destroyed by water.
- Single biopolymer paradox. Even if we get the oligomers, the demands for catalysis contradict those for genetics.
- Even if RNA is a good compromise for catalysis and genetics, destructive catalysts >> productive catalysts.





A catalytic biopolymer must *fold*, to surround a substrate with catalytically useful groups.

A genetic biopolymer must *not* fold, so that it can template the formation of its complement.

A catalytic biopolymer must have *many* building units, so as to have all of the functional groups needed for catalysis A genetic biopolymer must have *few* building units, so as to have all of the functional groups needed for catalysis

A catalytic biopolymer must have *rich* catalytic power. A genetic biopolymer must *not* have rich catalytic power, as the easiest reactions to catalyze are those that destroy the polymer.





People have done laboratory in vitro evolution to create RNA molecules that catalyze the destruction of RNA, and RNA molecules that catalyze the template-directed synthesis of RNA

~1 in 10¹⁴ increase rate of RNA *destruction* by 10⁴. ~1 in 10³³ perform the replicase function. *Destruction is 29 orders of magnitude more likely than construction*.

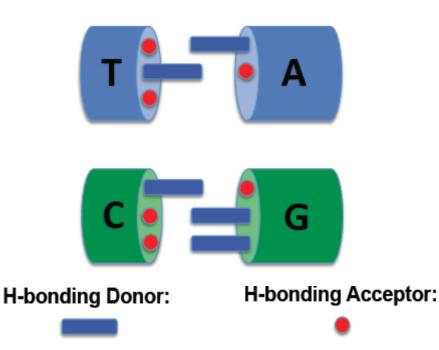
All of our work to get RNA prebiotically a waste? But remember, this is *terran* RNA. *This need not be universal RNA*.



Landscape & One Biopolymer Paradoxes Hard to get desirable function out of xNA. One also gets undesirable function.



- A quarter century of *in vitro* selection shows that *functional* xNA molecules are sparse in sequence space. This is not surprising.
- xNA has only four building blocks; few binding/functional groups.
- Proteins have 20 building blocks and lots of functionality.



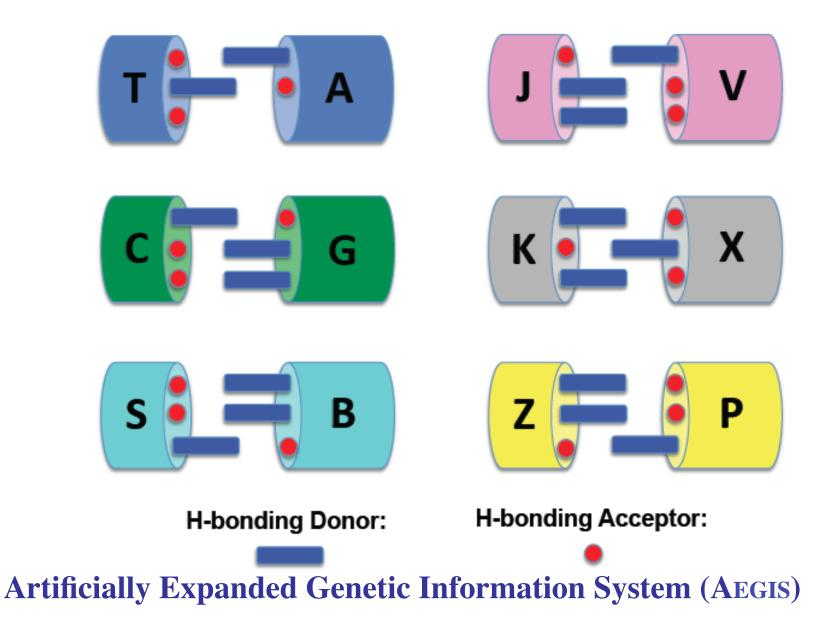
What if xNA had more building blocks & more functionality? Could we get better xNAzyme catalysis with more control over undesirable catalysis (= "specificity")?

If you think of xNA like LEGO ...



You can get 12 xNA building blocks by shuffling H-bonding units





AEGIS in molecular form

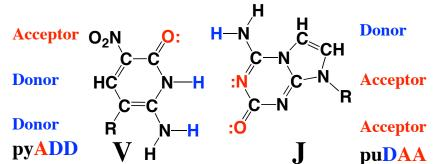


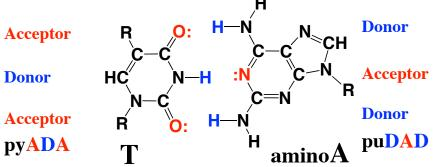


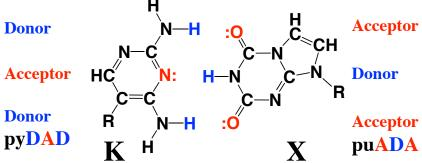
Donor R N-H :O N CH Acceptor HC N: H-N C-N HAcceptor R O: H-N H G



R







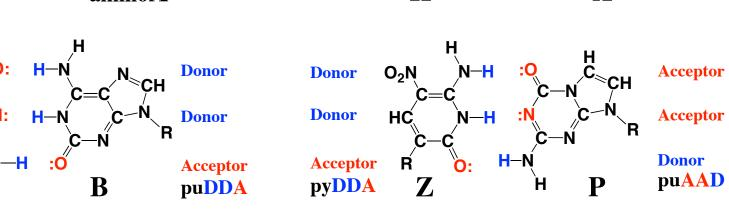


HC

R

S

Н



Artificially Expanded Genetic Information System (AEGIS)



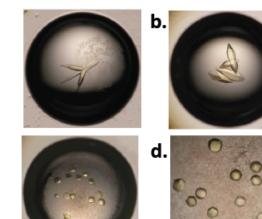
Crystals of AEGIS-pairs, here within the guanosine riboswitch



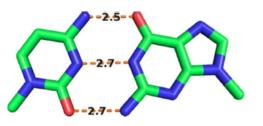
35

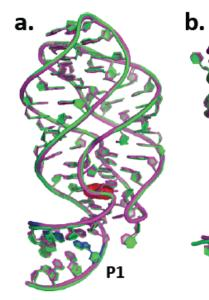
Joseph Piccirillli **Armando R. Hernandez** University of Chicago

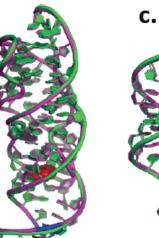
Shuichi Hoshika **Hyo-Joong Kim Myung-Jung Kim** Elisa Biondi



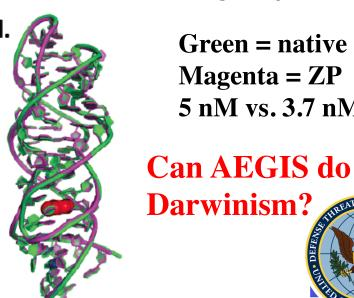








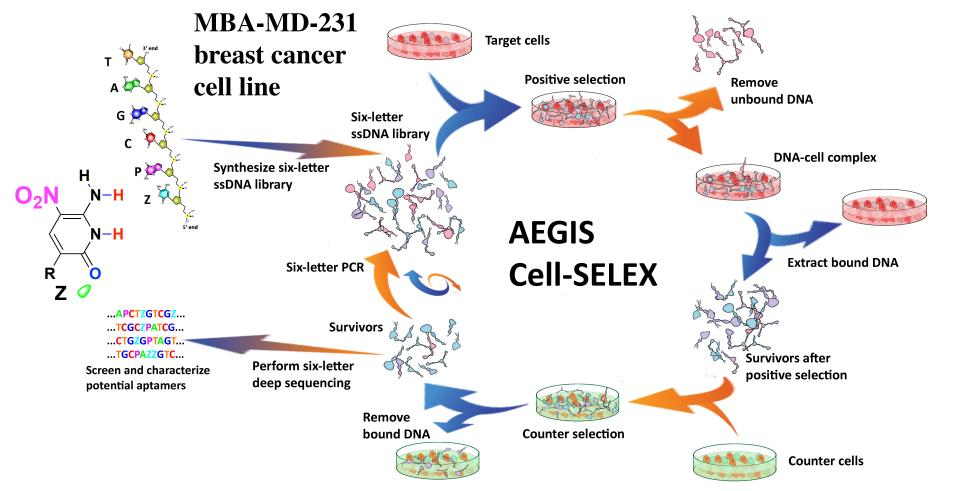




Green = native Magenta = ZP5 nM vs. 3.7 nM



AEGIS Darwinism can give functional xNA (here, aptamers to bind cancer cells)



Sorry. Not relevant to the origin of life, but we don't have \$\$\$ from the Simon Foundation or Harry Lonsdale. No bucks, no Buck Rogers. Kwame Sefah, Zunyi Yang, Liqin Zhang, Weihong Tan



xNA molecules that bind to liver cancer cells do indeed arise



Dissociation constants range from 35 nM to 250 nM

Name	Sequence	K _{diss} (nM)	Error ±	% in pop
LZR1	~CGCCCACGGAAGAGTCTCTGCGGCC~	83	± 23	1.35
LZR2	~CCAACCTGCGACCCACAACCCTATG~	35	± 10	1.27
LZR3	~TTGCGCATGCCACCACCTACCAGGC~	52	± 12	1.25
LZR4	~GTGCGGCCACCATACCCTCCTGGGC~	53	± 6	0.91
LZR5	~TCCCTACATGCGAGTACCACCCCTG~	65	± 15	0.74
LZR6	~CCACCTAAGCTCTGGTTTCCCGTGG~	239	± 187	0.54

р

What about the rest of the population? Where is the Z? Where is the P?





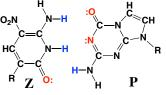
Rest of the population is in xNA aptamers containing AEGIS Z and P Over half have dissociation constants < 30 nM



Name % in Error Sequence **K**_{diss} nM ± pop ~CAATAATTCTPGCZGCGGTATTGGG~ LZZP02 8 23.0% +1 177P03 ~CGACCZGACTTTTAGCPTCGAATAG~ 6 7.84% +1 LZZP04 ~TATCAGCCCGATTTAACTCPZATGG~ 2.15% 29 9 + ~GCTACPTGGGCCCTGGTPTCTGTGC~ LZZP05 44 2 0.66% \pm I_ZZP06 ~TATTAGTACGGCTTAACCCPCATGG~ 23 8 0.65% \pm LZZP07 ~GGATAAGTCTPACZGPGGTATCATG~ 12 8 0.50% \pm LZZP08 ~CCAATAAATCTPGCZGPGGTATCGG~ 6 0.40% \pm 1 0.28% LZZP09 ~GGAAGTGACGGTAGCPTTTTGGAGG~ 26 3 \pm I_ZZP10 ~CGCCCGCZGAGCAGGPCCCCCCCG-283 16 0.27% + ~CGGCTTGACAGACPGCATZGATCAG~ I 77P11 201 ± 142 0.14% Never see adjacency with O₂N **Romesberg or Hirao bases**

Their structures are too weird

Ribose Ribose



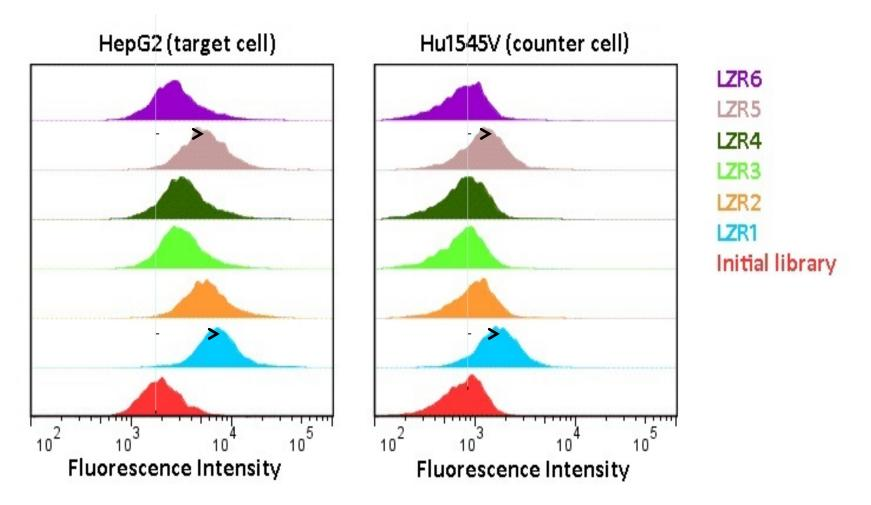




the foundation for applied molecular evolution



We counter-selected against normal liver cells Cell sorting FACS shows some (imperfect) specificity



Certainly selection gave standard aptamers with some selectivity

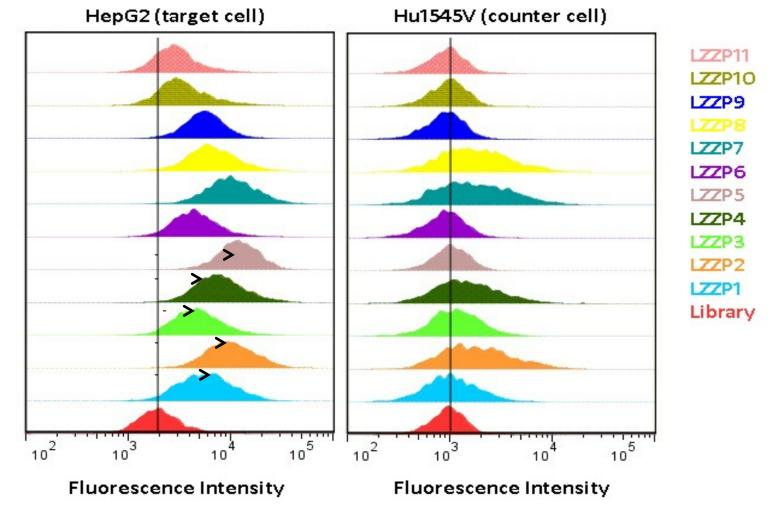


Selectivity is better with 6-letters



40

Aptamers with AEGIS bind better, are more selective



AEGIS: More of what you want; less of what you do not want



AEGIS= More of what you want. Less of what you do not want (= specificity)



(e) Landscape Paradox. Even if we find a biopolymer (RNA?) that manages the contrasting needs of catalysis and genetics, data suggest that xNA enzymes that *degrade* RNA arise much more frequently than xNA enzymes that *make* RNA.

(d) One Biopolymer Paradox. Even if biopolymers did emerge prebiotically, it is not clear that one biopolymer can manage apparently contradictory demands of genetics and metabolism.





My dinner with Jack, December 10, 1985





Jack Szostak Andy Ellington

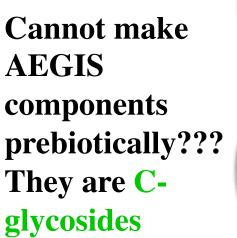
We both wanted catalysts, ligands, and receptors from nucleic acids.

Steve said: Selection with standard RNA/DNA will not yield a rich diversity of catalysis, as the four standard nucleotides do not have enough functional group diversity.

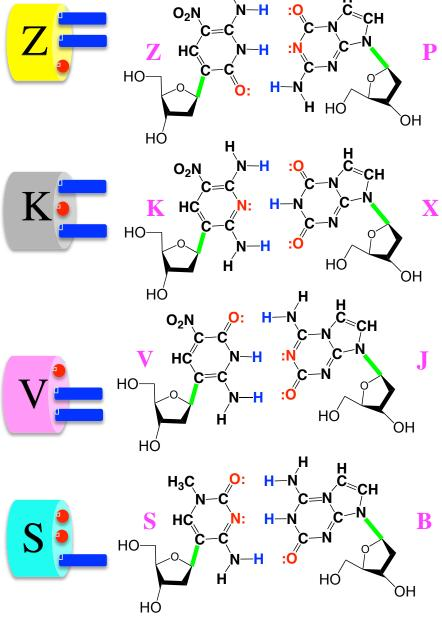
Jack said: You will take a decade to expand the genetic alphabet, and another decade to get polymerases to accept the extra nucleotides.




Prebiotic relevance??









But (as John Sutherland emphasizes), we also cannot easily make Nglycosides.

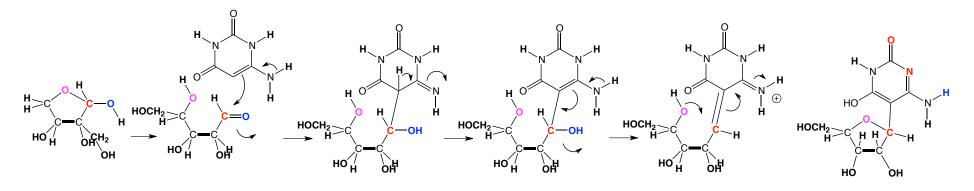
Following some experiments from Nick Hud, Hyo-Joong Kim had an idea...



C-glycosides form in water if the base is nucleophilic enough



Hyo-Joong Kim's poster





(a) Asphalt Paradox. Organic molecules, absent biology, inherently devolve into "asphalts", before they give Darwinian molecular systems.
(b) Water Paradox: Even if devolution is avoided, many bonds in Darwinian biopolymers are thermodynamically unstable in water. *This is not so with the C-glycoside bond*.





Five paradoxes in the RNAfirst model for life's origins



- Tar paradox: Give energy to organic matter but no access to Darwinian evolution, one gets tar, not RNA building units. *Mineral interactions can manage this problem.*
- Oligomer entropy paradox. Even if we get units, high concentrations needed to get oligomers.



- Water paradox. Even if we get oligomers, they are hard to make in water and, if made, are destroyed by water.
- Single biopolymer paradox. Even if we get the oligomers, the demands for catalysis contradict those for genetics.
- Even if RNA is a good compromise for catalysis and genetics, destructive catalysts >> productive catalysts.

